WORLD ELEPHANT DAY:

DIY Elephant Wire Wall Art

What You'll Need:

- Tensioning wire
- Sketch of an elephant
 Wire cutters (printed or drawn)
- Protective gloves
- Pliers
 - Spray paint
 - (optional)

Gather Your Materials




project.

Cut the Tension Wire



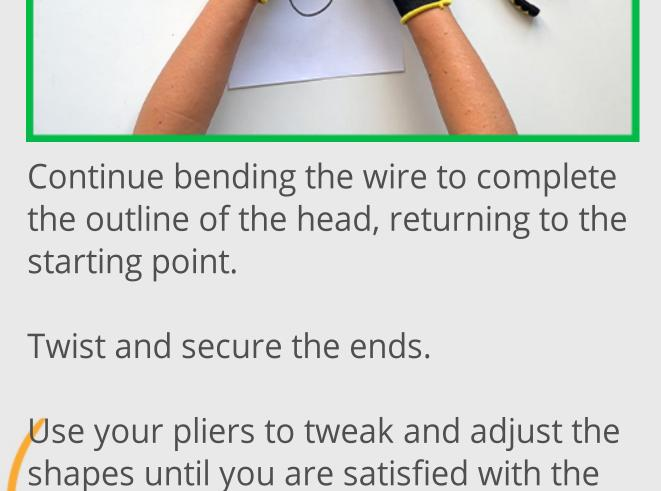
Shape Your Wire Wall Art

desired length.




Start with forming the head.

Finish the Shape



Paint Your Shape

overall look.





Finished Project