EASTER EGG WREATH DIY

With Chicken Wine

What You'll Need: Protective gloves

- Pliers
- Wire cutter
- Glue gun
- Chicken wire Plastic eggs
 - Artificial leaves
 - Bow

Prepare Supplies

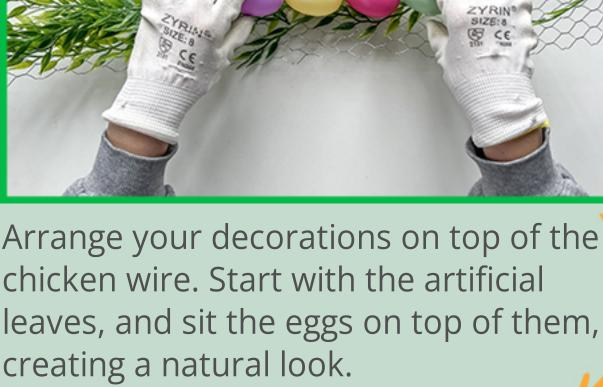


Cut Out a Piece of Chicken Wire

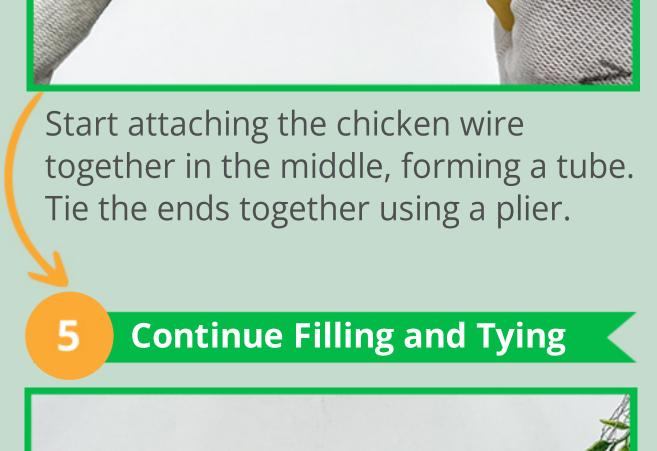


Add your Decorations

wreath.



Close the Chicken Wire



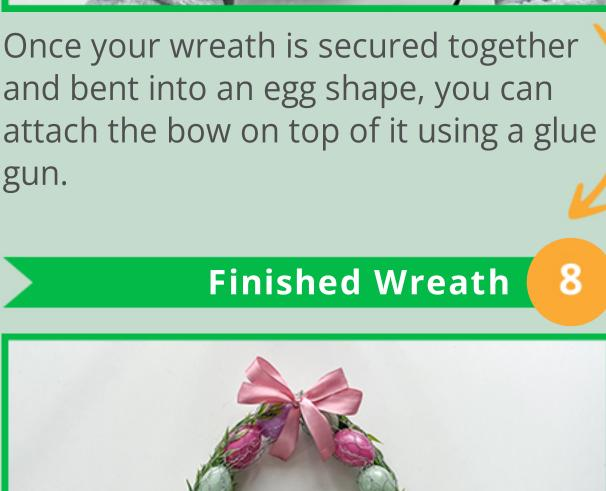
Continue placing the decorations on the chicken wire and tying the ends

together, until you reach the ends.

Attach the Ends



Attach the Bow



Enjoy your finished DIY Easter egg

wreath and feel free to hang it on your

door.