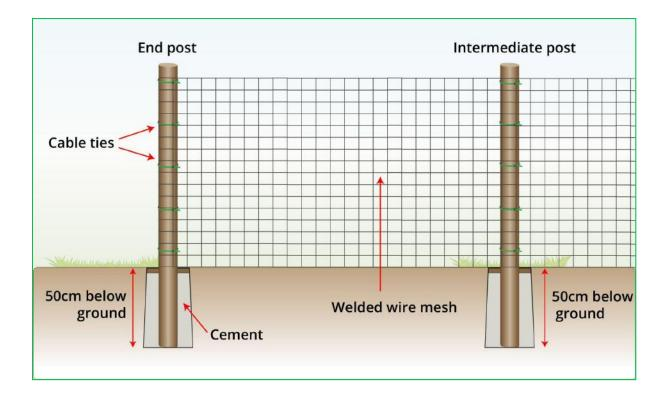


DOG FENCING INSTALLATION With Welded Wire Mesh thicker than 14g. (Large Dogs)

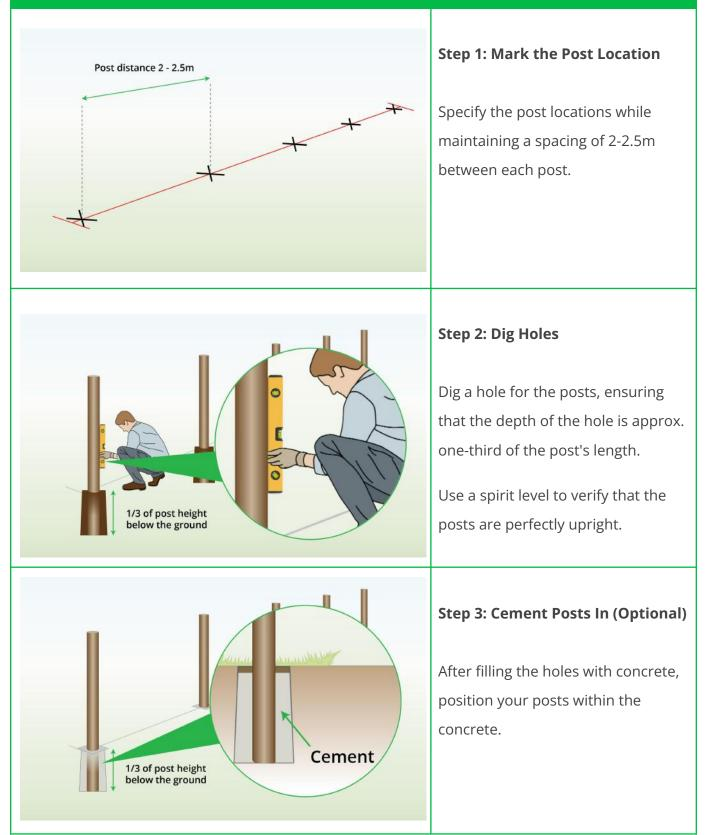


THINGS YOU'LL NEED

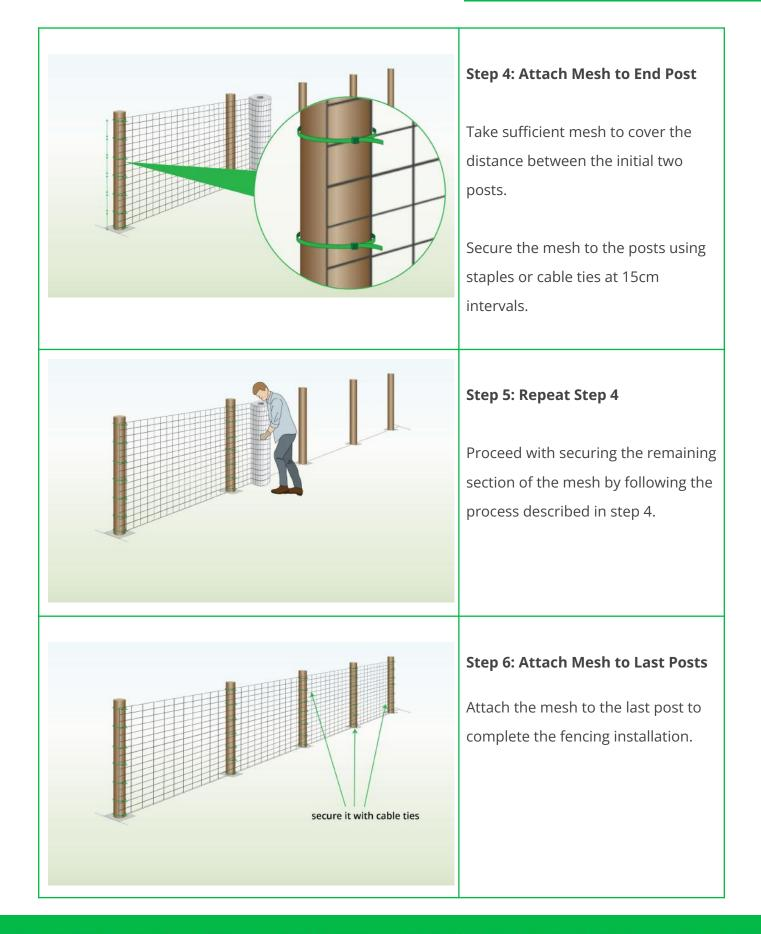
- Welded wire mesh (10g. 14g.)
- Wooden posts
- Pliers
- Hammer
- Wire cutters
- <u>Staples</u>
- <u>Cable ties</u>
- <u>Pegs</u> (additional)
- Spade (optional)
- Cement (optional)

WireFence

INSTRUCTIONS



WireFence

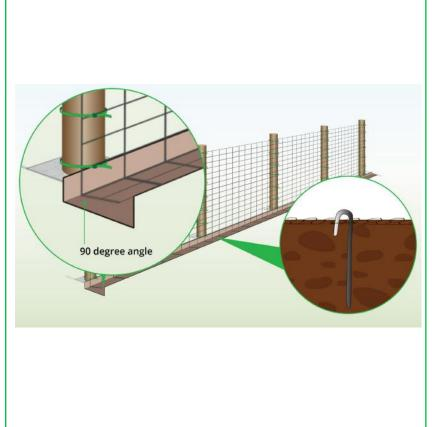


Email: info@wirefence.co.uk

Telephone: 0330 124 3556

11-15 Barlow Road, Levenshulme, Manchester, M19 3DH

WireFence



Additional Step to Prevent Digging:

Dig a trench along your fence line, then fold the bottom of the mesh at a 90-degree angle to form a 15cm lip. This extension will cover the trench's bottom.

Use pegs to secure the extension to the ground at every 60cm, then cover it by adding a layer of soil or mulch over it.