


HOW TO FIX PVC COATED SECURITY MESH TO DIFFERENT POSTS & MATERIALS



THINGS YOU'LL NEED

- Hammer
- PVC Coated Security Mesh
- Staples
- Cable Ties
- Pegs
- Eye Bolts
- Tensioning Wire



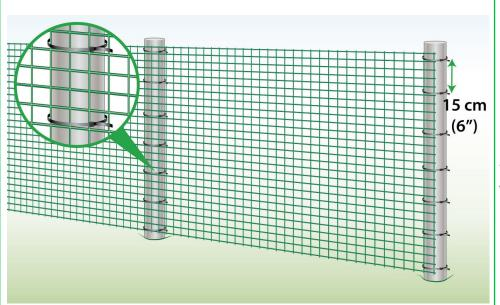
INSTRUCTIONS



WOOD OR WOODEN POSTS:

Staple the mesh to the post every 15cm.

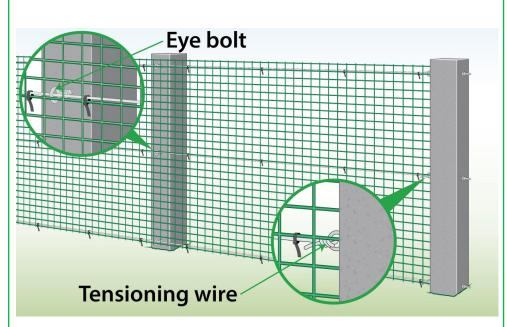
Allow the fence some space to be able to move on impact or during temperature changes.



METAL BARS OR POSTS:

Fix the mesh to the posts at every 15 centimetres with cable ties.





CONCRETE POSTS:

Fix the tensioning wire to the concrete posts with eye bolts.

Tie the mesh to the tensioning wire at even distances.



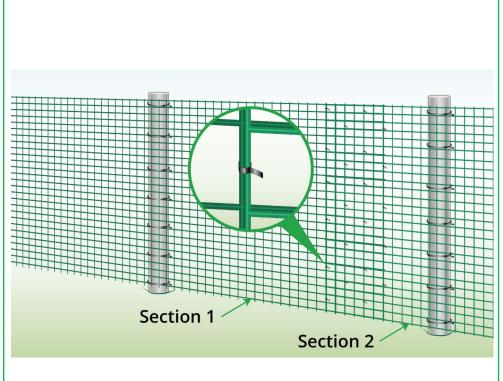
SOIL:

Use pegs to secure the bottom of the mesh to the soil.

Push the pegs into the ground at even distances of about 60cm.

Make sure the peg holds the bottom of the mesh hole down.





EXISTING MESH:

Attach two sections of mesh together by overlapping them and fastening the overlapping part with cable ties.